SAFETY FIRST

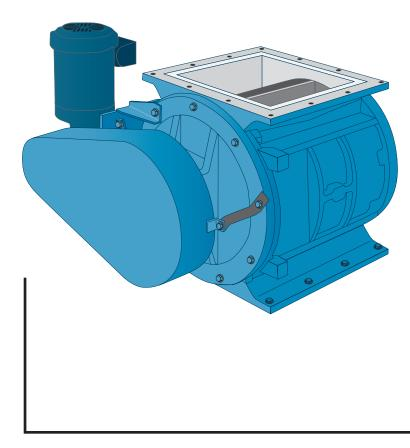
ROTARY AIRLOCK

SAFETY



ROTARY AIRLOCK SAFETY PROCEDURES

Prevent damage to yourself and your new Rotary Airlock by following these simple safety procedures.



ALWAYS

DISCONNECT power and remove the roller chain BEFORE working on the valve.

NEVER

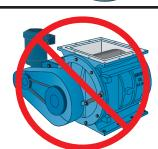
Put HANDS into the inlet or outlet openings of the valve.


ALWAYS

Have inlet and outlet PROPERLY COVERED when operating valve.

NEVER

Operate the valve WITHOUT chain guard in place.











SAFETY FIRST

Rotary Airlocks are powerful and can be dangerous if you do not follow procedures. Prevent damage to yourself and your new Rotary Airlock by following these simple safety procedures.



Toll Free: 800.748.7000 Visit: magnumsystems.com

1250 Seminary Street Kansas City, Kansas 66103